


∑cube




# **CORE UNIT**

THE FULLY MODULAR MICROSCOPE



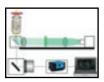
## **Biological Microscope**

- Inverted Microscope
- Nikon lenses for biological field
- Standard and compact model



## **Fluorescent Microscope**

- High sensitivity
- Low phototoxicity system for imaging live biomolecules



## **Video Microscope**

- Uncompressed video image
- 120 frames/sec for scientific analysis

## **Starters**




CU-LED Standard Set with LED spots (blue, green or red)



CU HiLED Brighter Set with High Brightness LED (blue, green, red)



CU Starter
Main Set Part without objective
lens, filters and CCD camera



CUmini-LED Standard Mini Set with LED spots (blue, green or red)




CUmini-BF Bright Field set with white light



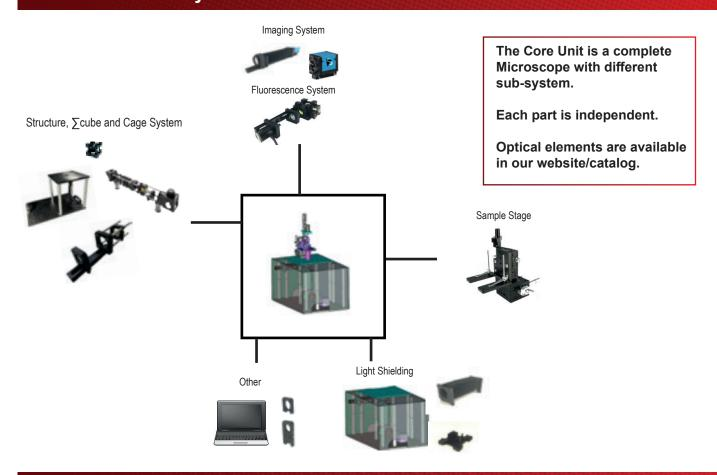
CUmini Starter Without objective lens light source, filters and CCD camera

## **Key Points**

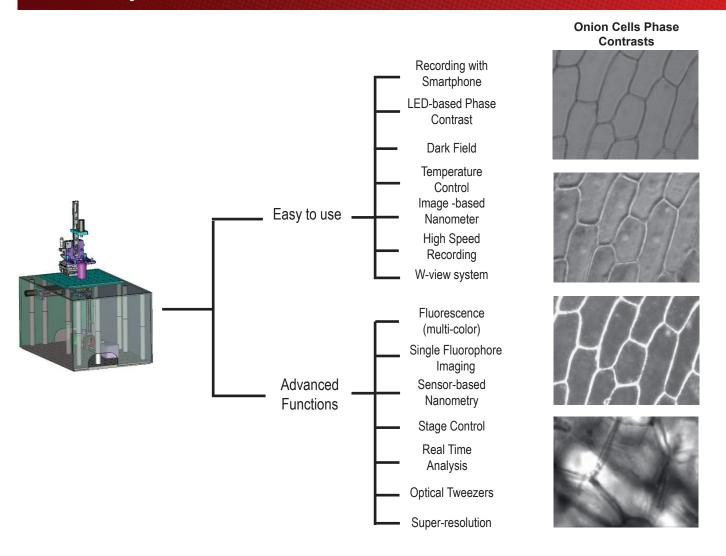


- Cost Effective
- Easy to carry
- Easy to use
- Space Saving
- Evolutive, ideal for educational purpose
- All parts are fully customizable
- Compatible with major manufacturers

## **Multi Element System**



## **Choose your Function**







## **OptoSigma Corporation**

3210 Croddy Way, Santa Ana, California 92704 U.S.A. TEL: +1-949-851-5881 FAX: +1-949-851-5058 sales@optosigma.com

## **Optosigma Europe SAS**

6, avenue des Andes, 91940 Les Ulis, Essonne, FRANCE TEL: +33-1-6918-1700 FAX: +33-1-6010-0929 sales@optosigma-europe.com

## SIGMA KOKI CO. LTD

5F, SIGMA KOKI Tokyo Head Office 1-19-9, Midori, Sumida-ku Tokyo, 130-0021, JAPAN TEL: +81-3-5638-8228 FAX: +81-3-5638-6550 international@sigma-koki.com



facebook.com/optosigma

twitter.com/optosigma



linkedin.com/company/optosigma-europe